

Safety Management Systems (SMS) Course

Module N° 1 – SMS course introduction

Objective

- ❖ To introduce ICAO course instructors and participants
- ❖ To introduce the course goals, concept, contents and structure.

Outline

- ◆ Part I Presentation of ICAO course instructors and participants
- ❖ Part II − Course goals, concept, contents and structure
- ❖ Part III − Administrative information
- **❖ Part IV** − Evaluation procedures



SMS course introduction

Part I – Presentation of ICAO course instructors and participants

ICAO course instructors

Introduction of participants

❖ The 5 W's

- **≻Who** are you?
 - What is your preferred name in class?
- **➤ Where** do you work?
- **➤ What** is your job title, and
- ➤ What are your main responsibilities?
- **➤ Why** are you attending this course?
 - Please define your expectations



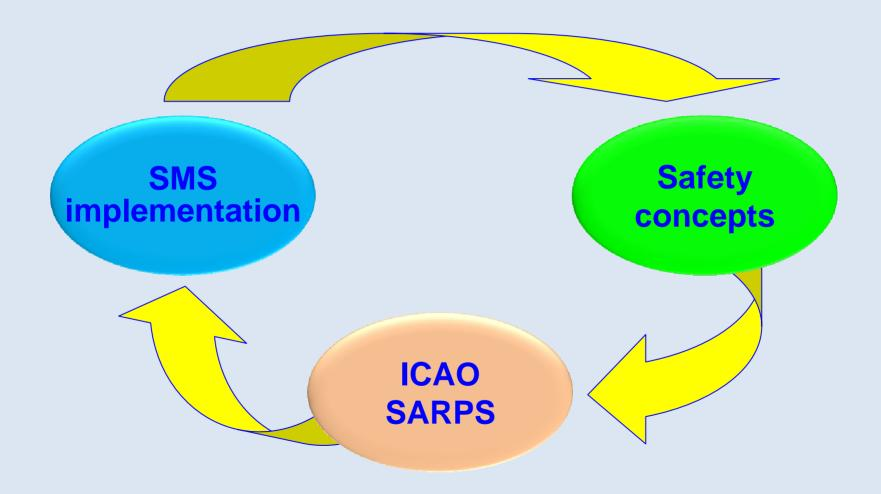
SMS course introduction

Part II – Course goals, concept, contents and structure

Course goals

- The goals of the ICAO Safety Management Systems (SMS) Course are to:
 - provide participants knowledge of safety management concepts and ICAO Standards and Recommended Practices (SARPs) on safety management in Annexes 6, 11 and 14, and related guidance material; and
 - develop participants' knowledge to certify and oversee the implementation of key components of an SMS, in compliance with relevant ICAO SARPs.

Course concept



Course contents

- ❖ Module 1 SMS course introduction
- Module 2 Basic safety concepts
- ❖ Module 3 Introduction to safety management
- ❖ Module 4 Hazards
- ❖ Module 5 Risks
- ❖ Module 6 SMS regulation
- ❖ Module 7 Introduction to SMS
- Module 8 SMS planning
- ❖ Module 9 SMS operation
- ❖ Module 10 Phased approach to SMS Implementation

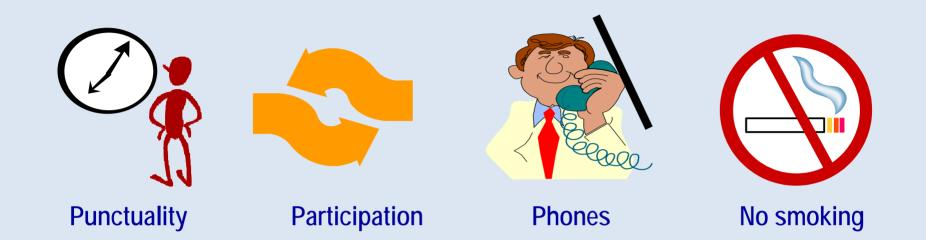
Course structure

Safety Module 10 Phased approach to Management **SMS** Implementation **System** Module 8 Module 9 SMS planning SMS operation Module 7 Module 5 Module 6 SMS regulation Introduction to SMS Risks Module 3 Module 1 Module 2 Introduction Module 4 SMS course Basic safety to safety Hazards introduction concepts management



Part III - Administrative information

Housekeeping






Documentation – Two valuable resources

- The CD-ROM with background information
 - ►ICAO Manuals and Circulars
 - ➤ Documentation from CASA, FAA, TC and UKCAA
 - ➤ Various forms and examples
- The ICAO Safety management System (SMS) website
 - > www.icao.int/anb/safetymanagement

Schedule

- ❖ 08:30 09:15 Session activity
- ❖ 09:15 10:00 Session activity
- ❖ 10:00 10:30 Coffee/Tea break
- ❖ 10:30 11:15 Session activity
- ❖ 11:15 12:30 Session activity
- ❖ 12:30 13:30 Lunch
- ❖ 13:30 14:15 Session activity
- ❖ 14:15 15:00 Session activity
- ❖ 15:00 15:30 Coffee/Tea break
- ❖ 15:30 16:30 Session activity





Part IV – Evaluation procedures

Evaluation procedures

- 1. Overall course evaluation
- 2. Evaluation of participants' performance

1. Overall course evaluation

- ❖ A form for course evaluation will be provided the last day of the course.
- You will be asked to complete this form to provide ICAO feedback on:
 - ➤ All course's activities
 - > The instructors
 - ➤ Ways and means to improve the training.

2. Evaluation of participants' performance

- Daily progress evaluation
- ❖ A final evaluation test of one hour duration will be administered on the last day of the course.
- The evaluation test includes twenty (20) questions of multiple choice answers.
- ❖ Minimum pass mark: 70%

2. Evaluation of participants' performance

The objective of the final evaluation test is to verify that participants have understood the basic principles of the planning, implementation and operation of safety management systems in order to be able to certify and oversee operators and service providers' SMS according to ICAO requirements.

Safety Management Systems (SMS) Course

Module N° 1 – SMS course introduction